# South Carolina Transportation Infrastructure Bank

Ways and Means Transportation & Regulatory Subcommittee Budget Hearing

FY2020-2021 Appropriations Budget



# Key Officials and Staff

#### **Board Members**

### John B. White, Jr., Chairman

PO Box 3547

Spartanburg, SC 29304 Phone: (864) 585-5100

Cell: (864) 706-8701

Email: Jwhite@spartanlaw.com

#### Ernest L. Duncan

2101 North Ridge Road North Augusta, SC 29841 Phone: (706) 799-2785

Cell: (706) 284-4654 Email: edunc@aol.com

### **Senator Hugh Leatherman**

111 Gressette Bldg Columbia. SC 29202

Phone: (803) 212-6640

Email: sfincomm@scsenate.gov

### Harry B. "Chip" Limehouse III

1756 Central Park Road Charleston, SC 29412 Phone: (843) 577-6242

Email: airyhall@yahoo.com

### Representative J. Gary Simrill

518C Blatt Bldg. Columbia, SC 29201

Phone: (803) 734-3040

Email: garysimrill@schouse.gov

#### David B. Shehan

121 Sarratt School Road Gaffney, SC 29341

Phone: (864) 649-2582

Email: DShehan@Keystoneconstructors.com

### Robert D. "Robby" Robbins

814-A North Cedar Street Summerville, SC 29483

Cell: (803) 995-2875

Email: Robbinsrd@scdot.org

### **Staff Listing**

#### **CFO**

Tami B. Reed, CGFO, CPM

955 Park Street, Room 120 B

Post Office Box 191

Columbia, SC 29202-0191

Phone: (803) 737-2875

Email: Reedtb@scdot.org

# Accounting Manager Jerri Butler, CGFO

955 Park Street, Room 120 B

Post Office Box 191

Columbia, SC 29202-0191

Phone: (803) 737-1225

Email: Butlerjl@scdot.org

# Accounting Analyst Sheila P. Bryant

955 Park Street, Room 120 B

Post Office Box 191

Columbia, SC 29202-0191

Phone: (803) 737-0094

Email: Bryantsp@scdot.org

# Agency Organizational Chart

Seven Member SCTIB Board

Mr. John B. White Jr., Chairman, Spartanburg, SC

Mr. Ernest Duncan, Vice Chairman, Aiken, SC

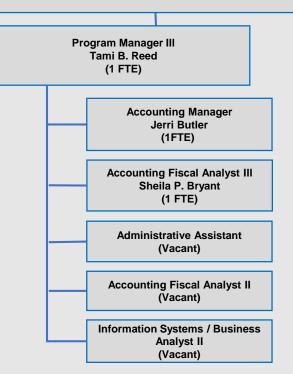
Senator Hugh Leatherman, Sr., Florence, SC

H.B. "Chip" Limehouse, III, Charleston, SC

Representative J. Gary Simrill, Rock Hill, SC

Mr. David Shehan, Gaffney, SC

Mr. Robert D. "Robby" Robbins, Summerville, SC



# The S.C. Transportation Infrastructure Bank

The funding sources dedicated to the South Carolina Transportation Infrastructure Bank (SCTIB / the Bank) by the General Assembly, such as truck registration fees, motor vehicle registration fees, and the equivalent of one cent of the gasoline fuel fees, have been used to provide financial assistance to more than \$5.9 billion in highway road and bridge projects since 1997. Issuing bonds for major road construction completes the projects much sooner than with pay-as-you-go funding, thus increasing safety and mobility to the motoring public and improving economic development opportunities. Also, the roads and bridges are constructed at a lower cost as the cost of interest is less than the inflationary costs of highway construction and land acquisition. The success of the Bank is due to partnerships with counties, municipalities, and the South Carolina Department of Transportation (SCDOT). These entities are the applicants to the Bank, and often provide a significant amount of funding to the projects. Over one hundred projects in thirty four counties and municipalities have benefited from SCTIB funding.

#### The accomplishments of the SCTIB comprise the following:

- The Bank's \$5.9 billion in construction has a tremendous effect on the economy of the state.
- Important role in economic development that includes:
  - o Clemson University International Center for Automotive Research (ICAR);
  - o Distribution Center in Berkeley County;
  - New infrastructure to encourage tourism in Charleston, Beaufort and Horry Counties;
  - o Truckers now have a 4-lane Highway 17 from 1-95 to Charleston; and
  - Financing for the back-up dam at Lake Murray and 2 additional lanes of traffic helping to protect Columbia from a disaster.
- Installation of cable barriers on interstate medians. The bank provided \$30 million, and the barriers have experienced over 35,700 hits, saving hundreds of lives and preventing many serious injuries.
- Horry County loan was fully defeased (payments are now served by an irrevocable escrow), bringing an end to one of the most successful loans the Bank has had. Between Horry County, SCDOT, and the Bank over \$1.1 billion in projects were completed in Horry County, which includes Carolina Bays Parkway (SC22) and Conway Bypass (SC31).
- One partnership with Charleston County, SCDOT and the State Ports Authority resulted in replacement of the Cooper River Bridges in Charleston County.

#### The Bank's application process includes the following:

- By law, the Bank reviews applications for major projects with local participation.
- Evaluation Committee uses criteria in line with Act 114 to grade applications in consultation with SCDOT.
- In addition to the JBRC approval, Act 275 which sets the minimum eligible costs of a project that the Bank may consider for financial assistance at \$25 million, requires the Bank, to submit the potential applicants to the SCDOT Commission for its consideration and approval.
- Built strong relationships with credit rating agencies and investment industry.

The SCTIB continues to be recognized as the largest and most efficient State Infrastructure Bank, and has been named in Federal Highway Publications as a national model for the way progressive states can fund and build transportation infrastructure.

In 2019 the Bank invited the submission of applications from local governments (project sponsors or owners) for financial assistance for transportation projects. Twelve applications are currently being reviewed.

On September 26, 2019, Moody's Investors Service upgraded the South Carolina Transportation Infrastructure Bank's revenue bonds to Aa3 from A1, affecting \$1.48 billion of debt outstanding. The Aa3 revenue bond rating is supported by a history of oversight from the State of South Carolina (Aaa, stable), which relies on the Bank to finance large road and bridge projects. The state consistently has allocated additional financial resources to the Bank, both to ensure adequate debt service coverage for the revenue bonds and to help fund projects.

# 2020 Prioritized Budget Request

|                       | FY 20-21 Budget Priorities Summary      |                |                      |                 |           |       |         |       |       |       |         |       |
|-----------------------|---|----------------|----------------------|-----------------|-----------|-------|---------|-------|-------|-------|---------|-------|
|                       | S.C. Transportation Infrastructure Bank |                |                      |                 |           |       |         |       |       |       |         |       |
| Budget Priorities Fur |   |                | Funding              |                 |           |       | FTEs    |       |       |       |         |       |
|                       |   |                |                      |                 |           |       |         |       |       |       |         |       |
|                       | Priority Type(non-                      |                |                      |                 |           |       |         |       |       |       |         |       |
| Delevit Ne            | recurring/                              | Date de Tule   | Britarii Brassinii   | Na a Baarata    | D         | Ouls  | F. dl   | T-1-1 | Clata | Other | E . d l | T-1-1 |
| N/A                   | recurring /other)                       | Priority Title | Priority Description | Non - Recurring | Recurring | Other | Federal | Total | State | Other | Federal | Total |

# Accountability Report

See Appendix A

# Official Budget EBO

See Appendix B

# Budget Request Summary – Governor's Office

See Appendix C

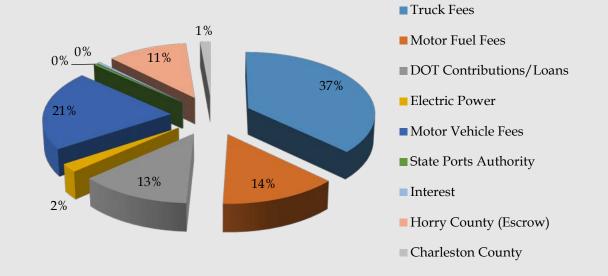
# 2020 Proviso Requests

|                             | Transportation and Regulatory Subcommittee Proviso Request Summary |   |  |  |  |  |  |
|-----------------------------|--|---|--|--|--|--|--|
| Proviso # in FY 19 - 20 Act | Proviso Title  | Short Summary   | Agency Recommended Action (keep, change, delete, add)  |  |  |  |  |
| 85.1.                       | (IBB: Board Meeting Coverage)                                      | Requires live-streaming, recording, and archival of Board meetings on the South Carolina Transportation Infrastructure website. | Delete – The proviso is no longer needed. The Bank has contractual agreements with the S.C. Educational Television Commission to provide live-streaming, recording, and archival services for Board meetings on the SCTIB website. |  |  |  |  |

# South Carolina Transportation Infrastructure Bank Act Budget Request Additional Information

# FY2020-21 Projected Revenues

| Truck Fees              | 37%  | \$   | 80,000,000  |  |
|-------------------------|------|------|-------------|--|
| Motor Fuel Fees         | 14%  |      | 29,200,000  |  |
| DOT Contributions/Loans | 13%  |      | 27,673,316  |  |
| Electric Power          | 2%   |      | 4,750,000   |  |
| Motor Vehicle Fees      | 21%  |      | 45,000,000  |  |
| State Ports Authority   | 0%   |      | 1,000,000   |  |
| Interest                | 0%   |      | 1,000,000   |  |
| Horry County (Escrow)   | 11%  |      | 23,871,134  |  |
| Charleston County       | 1%   |      | 3,000,000   |  |
|                         |      |      |             |  |
|                         | 100% | \$ 2 | 215,494,450 |  |
|                         |      |      |             |  |



# U150 Transportation Infrastructure Bank

|                                    | FY 16-17 Bud | dget<br>GENERAL | FY 16-17 Ac | tual  | FY 17-18 Bu | idget<br>GENERAL | FY 17-18 A  | ctual<br>GENERAL | FY 18-19 Bu | udget<br>GENERAL | FY 18-19 A  | ctual<br>GENERAL | FY 19-20 Bu | idget<br>GENERAL | FY 20-21 Pro | oposed<br>GENERAL |
|------------------------------------|--------------|-----------------|-------------|-------|-------------|------------------|-------------|------------------|-------------|------------------|-------------|------------------|-------------|------------------|--------------|-------------------|
|                                    | _            |                 | TOTAL FUNDS | FUNDS | TOTAL FUNDS |                  | TOTAL FUNDS | FUNDS            | TOTAL FUNDS | FUNDS            | TOTAL FUNDS |                  | TOTAL FUNDS |                  | TOTAL FUNDS  | FUNDS             |
| I. ADMINISTRATION PERSONAL SERVICE |              |                 |             |       |             |                  |             |                  |             |                  |             |                  |             |                  |              |                   |
| CLASSIFIED POSITIONS               | 400,000      |                 | 162,796     |       | 400,000     |                  | 173,602     |                  | 400,000     |                  | 192,947     |                  | 400,000     |                  | 405,000      |                   |
|                                    | (6)          |                 | (6)         |       | (6)         |                  | (6)         |                  | (6)         |                  | (6)         |                  | (6)         |                  | (6)          |                   |
| OTHER PERSONAL SRVCS               | 75,000       |                 | 23,332      |       | 25,000      |                  | 29,029      |                  | 25,000      |                  | 11,947      |                  | 25,000      |                  | 25,000       |                   |
| TOTAL PERSONAL SRVC                | 475,000      |                 | 186,127     |       | 425,000     |                  | 202,631     |                  | 425,000     |                  | 204,894     |                  | 425,000     |                  | 430,000      |                   |
|                                    | (6)          |                 | (6)         |       | (6)         |                  | (6)         |                  | (6)         |                  | (6)         |                  | (6)         |                  | (6)          |                   |
| OTHER OPERATING EXP                |              |                 |             |       |             |                  |             |                  |             |                  |             |                  |             |                  |              |                   |
| OTHER OPERATING EXP                | 275,276      |                 | 194,816     |       | 282,870     |                  | 191,048     |                  | 282,870     |                  | 504,719     |                  | 282,870     |                  | 436,000      |                   |
| DEBT SERVICE                       |              |                 |             |       |             |                  |             |                  |             |                  |             |                  |             |                  |              |                   |
| SPECIAL ITEMS:                     |              |                 |             |       |             |                  |             |                  |             |                  |             |                  |             |                  |              |                   |
| TRANSPORTATION INFRA               | 269,530,000  |                 | 202,620,489 |       | 252,100,000 |                  | 115,138,665 |                  | 252,100,000 |                  | 81,975,758  |                  | 130,090,000 |                  | 105,000,000  |                   |
| TOTAL SPECIAL ITEMS                | 269,530,000  |                 | 202,620,489 |       | 252,100,000 |                  | 115,138,665 |                  | 252,100,000 |                  | 81,975,758  |                  | 130,090,000 |                  | 105,000,000  |                   |
| TOTAL ADMINISTRATION               | 270,280,276  |                 | 203,001,433 |       | 252,807,870 |                  | 115,532,344 |                  | 252,807,870 |                  | 82,685,371  |                  | 130,797,870 |                  | 105,866,000  |                   |
|                                    | (6)          |                 | (6)         |       | (6)         |                  | (6)         |                  | (6)         |                  | (6)         |                  | (6)         |                  | (6)          |                   |
| II. EMPLOYEE BENEFITS              |              |                 |             |       | .=          |                  |             |                  | .=          |                  |             |                  | .=          |                  |              |                   |
| EMPLOYER CONTRIB                   | 178,000      |                 | 58,211      |       | 178,000     |                  | 65,060      |                  | 178,000     |                  | 72,818      |                  | 178,000     |                  | 180,000      |                   |
| TOTAL FRINGE BENEFITS              | 178,000      |                 | 58,211      |       | 178,000     |                  | 65,060      |                  | 178,000     |                  | 72,818      |                  | 178,000     |                  | 180,000      |                   |
| TOT EMPLOYEE BENEFITS              | 178,000      |                 | 58,211      |       | 178,000     |                  | 65,060      |                  | 178,000     |                  | 72,818      |                  | 178,000     |                  | 180,000      |                   |
| TOTAL FUNDS AVAILABLE              | 270,458,276  |                 | 203,059,644 |       | 252,985,870 |                  | 115,597,404 |                  | 252,985,870 |                  | 82,758,189  |                  | 130,975,870 |                  | 106,046,000  |                   |
| TOTAL AUTH FTE POSITIONS           | (6)          |                 | (6)         |       | (6)         |                  | (6)         |                  | (6)         |                  | (6)         |                  | (6)         |                  | (6)          |                   |
|                                    |              |                 |             |       |             |                  |             |                  |             |                  |             |                  |             |                  |              |                   |
| Capital Expenditures               |              |                 |             |       |             |                  |             |                  |             |                  |             |                  |             |                  |              |                   |
| Total Expenditures                 |              |                 |             |       |             |                  |             |                  |             |                  |             |                  |             |                  |              |                   |

| AGENCY NAME: | SOUTH CAROLINA TRANSPORTATION INFRASTRUCTURE BANK |          |    |  |  |
|--------------|---|----------|----|--|--|
| AGENCY CODE: | U15   | Section: | 85 |  |  |

# Fiscal Year 2018–2019 Accountability Report

### **SUBMISSION FORM**

| Agency Mission | The corporate purpose of the South Carolina Transportation Infrastructure Bank (SCTIB) is to select and assist in financing major qualified projects by providing loans and other financial assistance to government units and private entities for constructing and improving highway and transportation facilities necessary for public purposes including economic development. |
|----------------|--|
|                |  |
| AGENCY VISION  | The vision of the SCTIB is to provide financial assistance for projects that provide public benefit by enhancing mobility and safety, promoting economic development, and enhance the quality of life of the citizens of South Carolina.   |

Does the agency have any major or minor recommendations (internal or external) that would allow the agency to operate more effectively and efficiently?

|                  | Yes | No          |
|------------------|-----|-------------|
| RESTRUCTURING    |     |             |
| RECOMMENDATIONS: |     | $\boxtimes$ |

Is the agency in compliance with S.C. Code Ann. § 2-1-230, which requires submission of certain reports to the Legislative Services Agency for publication online and the State Library? See also S.C. Code Ann. § 60-2-30.

|                   | Yes         | No |
|-------------------|-------------|----|
| REPORT SUBMISSION |             |    |
| COMPLIANCE:       | $\boxtimes$ |    |

| AGENCY NAME: | SOUTH CAROLINA | TRANSPORTATION INFR | ASTRUCTURE BANK |
|--------------|----------------|---------------------|-----------------|
| AGENCY CODE: | U15            | SECTION:            | 85              |

Is the agency in compliance with various requirements to transfer its records, including electronic ones, to the Department of Archives and History? See the Public Records Act (S.C. Code Ann. § 30-1-10 through 30-1-180) and the South Carolina Uniform Electronic Transactions Act (S.C. Code Ann. § 26-6-10 through 26-10-210).

|                       | Yes | No |
|-----------------------|-----|----|
| Records<br>Management |     |    |
| COMPLIANCE:           |     |    |

Is the agency in compliance with S.C. Code Ann. § 1-23-120(J), which requires an agency to conduct a formal review of its regulations every five years?

| İ                     | Yes | No |
|-----------------------|-----|----|
| REGULATION<br>REVIEW: | ×   |    |

Please identify your agency's preferred contacts for this year's accountability report.

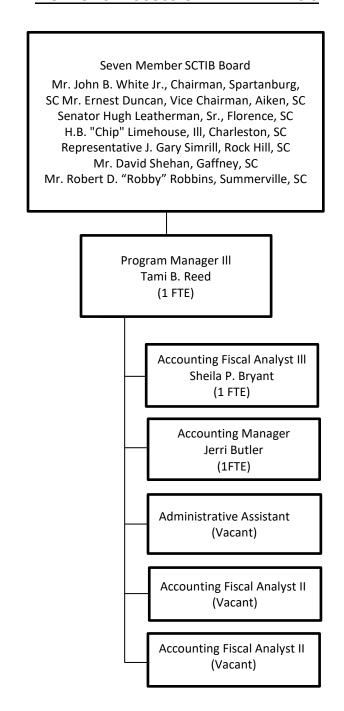
|                    | ency's preferred contacts for the <b>Name</b> | <u>Phone</u>  | <u>Email</u>       |
|--------------------|---|---------------|--------------------|
| PRIMARY CONTACT:   | Tami Reed, Chief Financial                    | (803)737-2875 | reedtb@scdot.org   |
|                    | Officer                                       |               |                    |
| SECONDARY CONTACT: | Jerri Butler, Accounting                      | (803)737-1225 | butlerjl@scdot.org |
|                    | Manager                                       |               |                    |

I have reviewed and approved the enclosed FY 2018–2019 Accountability Report, which is complete and accurate to the extent of my knowledge.

| AGENCY DIRECTOR (SIGN AND DATE):     | Dar Sheel                          |
|--------------------------------------|------------------------------------|
| (TYPE/PRINT NAME):                   | Tami Reed, Chief Financial Officer |
| Board/Cmsn Chair<br>(Sign and Date): | John B White J. 9/12/19            |
| (TYPE/PRINT NAME):                   | John B. White, Jr., Chairman       |

| AGENCY NAME:        | SOUTH CAROLINA TRANSPORTATION INFRASTRUCTURE BANK |          |    |  |  |  |  |
|---------------------|---|----------|----|--|--|--|--|
| <b>AGENCY CODE:</b> | U15   | SECTION: | 85 |  |  |  |  |

## **AGENCY'S DISCUSSION AND ANALYSIS**



| AGENCY NAME: | SOUTH CAROLINA TRANSPORTATION INFRASTRUCTURE BANK |          |    |  |  |  |
|--------------|---|----------|----|--|--|--|
| AGENCY CODE: | U15   | SECTION: | 85 |  |  |  |

#### HIGHLIGHTS OF THE S.C. TRANSPORTATION INFRASTRUCTURE BANK

The funding sources dedicated to the South Carolina Transportation Infrastructure Bank (SCTIB / the Bank) by the General Assembly, such as truck registration fees, motor vehicle registration fees, and one cent of the gasoline fuel fees, have been used to provide financial assistance to more than \$5.9 billion in highway road and bridge projects since 1997. Issuing bonds for major road construction completes the projects much sooner than with pay-as-you-go funding, thus increasing safety and mobility to the motoring public and improving economic development opportunities. Also, the roads and bridges are constructed at a lower cost as the cost of interest is less than the inflationary costs of highway construction and land acquisition. The success of the Bank is due to partnerships with counties, municipalities, and the South Carolina Department of Transportation (SCDOT). These entities are the applicants to the Bank, and often provide a significant amount of funding to the projects.

The SCTIB continues to be recognized as the largest and most efficient State Infrastructure Bank, and has been named in Federal Highway Publications as a national model for the way progressive states can fund and build transportation infrastructure. Over one hundred projects in thirty four counties and municipalities have benefited from SCTIB funding by direct application for assistance, and partnerships with the SCDOT, including the design-build bridge replacement program. One partnership with SCDOT resulted in replacement of the Cooper River Bridges in Charleston County. The Bank provides assistance to the SCDOT, as well as counties and cities that submit applications.

The accomplishments of the SCTIB comprise the following:

- The Bank's \$5.9 billion in construction has a tremendous effect on the economy of the state.
- Important role in economic development that includes:
  - o Clemson University International Center for Automotive Research (ICAR);
  - Distribution Center in Berkeley County;
  - o New infrastructure to encourage tourism in Charleston, Beaufort and Horry Counties;
  - o Truckers now have a 4-lane Highway 17 from 1-95 to Charleston; and
  - Financing for the back-up dam at Lake Murray and 2 additional lanes of traffic helping to protect Columbia from a disaster.
- Installation of cable barriers on interstate medians. The bank provided \$30 million, and the barriers have experienced over 35,740 hits, saving hundreds of lives and preventing many serious injuries.
- Catalyst for over 100 projects in 29 counties and 5 municipalities.
- By law, the Bank reviews applications for major projects with local participation.
- Evaluation Committee uses criteria in line with Act 114 to grade applications in consultation with SCDOT.
- Every project and bond issue reviewed and approved by Joint Bond Review Committee and the SCDOT Commission.
- In addition to the JBRC approval, Act 275 which sets the minimum eligible costs of a project that the Bank may consider for financial assistance at \$25 million, requires the Bank, to submit the potential applicants to the SCDOT Commission for its consideration and approval.
- Major contributions to SC economic development.
- Built strong relationships with credit rating agencies and investment industry.

#### **RISK ASSESSMENT AND MITIGATION STRATEGIES**

The Bank is unique in that it has the ability to issue Revenue Bonds as well as General Obligation bonds. While General Obligation bonds are backed by the "full faith and credit" of the State of South Carolina, revenue bonds are not. In addition to the legislatively mandated revenue sources received by the Bank, loan repayments and project contributions are also considered revenue that may be pledged to the repayment of bond debt.

The Bank's first goal is to maximize funding for major projects. In order to accomplish this goal all forms of financial assistance must be explored and a balance maintained. Issuing bonds for each major project provide an immediate influx of funds, but that may not be the most cost effective decision. All aspects needed to be examined such as the construction schedule, interest rates, and available cash. Major infrastructure projects can take years to start construction, bonds proceeds have to be spent within a specific timeframe or arbitrage expenses have to be paid. Revenue streams from project applicants need to be monitored for any potential problems or disruptions. When

| AGENCY NAME: | SOUTH CAROLINA TRANSPORTATION INFRASTRUCTURE BANK |          |    |  |  |  |  |
|--------------|---|----------|----|--|--|--|--|
| AGENCY CODE: | U15   | SECTION: | 85 |  |  |  |  |

revenue is pledged to bond it is pledged for the entire life of the bond (or some set timeframe defined in bond documents). The Bank has the responsibility of enforcing payment obligations. Financial plans are revised frequently to optimize all forms of financial assistance.

The Bank's second goal is to try and maintain an "A" rating on those bonds that are issued in the Bank's name. Not only does an "A" rating garner better rates in the marketplace for the Bank, it also helps the State of South Carolina. The Bank is currently the fourth largest municipal bond issuer in South Carolina behind the S.C. Public Service Authority, the S.C. Economic Development Authority, and the State of South Carolina (respectively). A lowered rating could adversely affect other issuers.

#### RESTRUCTURING RECOMMENDATIONS

The Bank has no restructuring recommendations at this time.

Strategic Planning and Performance Measurement Template

|   |      | ·                     | ·  |                    |                 |                              | Strategic Planning and Pe    | erformance Measurement Templa |
|---|------|-----------------------|--|--------------------|-----------------|------------------------------|------------------------------|-------------------------------|
| Statewide Enterprise Strategic Objective        | Туре | Item#                 | Description  | 2018-19            | Time Applicable | Data Source and Availability | Calculation Method           | Meaningful Use of Measure     |
| Public Infrastructure and Economic Development  | G    | Goal Strategy Measure | Maximize funding for major projects                                      | Base Target Actual |                 |                              |                              |                               |
| ublic Illifasti ucture and Economic Development | S    | 1.1                   | Review financial capacity  |                    |                 |                              |                              |                               |
|   | M    | 1.1.1                 | Ensure available financial capacity is utilized efficiently              | 100%               | 7/1/18-6/30/19  | Annual Financial Advisor     | Cost/Benefit Analyses        |                               |
|   |      |                       | Issue revenue or general obligation bonds as compulsory to fund approved |                    |                 |                              | •                            |                               |
|   | М    | 1.1.2.                | projects   | 100%               | 7/1/18-6/30/19  | Annual SCTIB Audited Fi      | Cost/Benefit Analyses        |                               |
|   | М    | 1.1.3.                | Issue refunding bonds when significant saving will be generated          | 100%               | 7/1/18-6/30/19  | Annual Financial Advisor     | Percentage of Savings        |                               |
| overnment and Citizens                          | G    | 2                     | Maintain "A" bond rating   |                    |                 |                              |                              |                               |
|   | S    | 2.1                   | Ensure fiscal sufficiency to make required debt service payments         |                    |                 |                              |                              |                               |
|   | M    | 2.1.1                 | Monitor annual revenues from sources pledged to repayment of bonds       | 100%               | 7/1/18-6/30/19  | Monthly SCEIS Reports -      | Percentage of Expected Reven | ue                            |
|   | M    | 2.1.2                 | Monitor loan payments for adherence to loan agreement documents          | 100%               |                 |                              | Percentage of Expected Payme | ent                           |
|   | М    | 2.1.3                 | Monitor legislation for possible impacts to bonding ability/rating       | 100%               | 7/1/18-6/30/19  | SC General Assembly, SC      | Observation                  |                               |
|   | -    |                       |  |                    |                 | -                            |                              |                               |
|   | -    |                       |  |                    |                 |                              |                              |                               |
|   | -    |                       |  |                    |                 |                              |                              |                               |
|   | -    |                       |  |                    |                 |                              |                              |                               |
|   | -    |                       |  |                    |                 |                              |                              |                               |
|   | -    |                       |  |                    |                 |                              |                              |                               |
|   | -    |                       |  |                    |                 |                              |                              |                               |
|   |      |                       |  |                    |                 |                              |                              |                               |
|   | -    |                       |  |                    |                 |                              |                              |                               |
|   | -    |                       |  |                    |                 |                              |                              |                               |
|   | -    |                       |  |                    |                 |                              |                              |                               |
|   | -    |                       |  |                    |                 |                              |                              |                               |
|   | -    |                       |  |                    |                 |                              |                              |                               |
|   | -    |                       |  |                    |                 |                              |                              |                               |
|   | -    |                       |  |                    |                 |                              |                              |                               |
|   | -    |                       |  |                    |                 |                              |                              |                               |
|   |      |                       |  |                    |                 |                              |                              |                               |
|   |      |                       |  |                    |                 |                              |                              |                               |
|   |      |                       |  |                    |                 |                              |                              |                               |
|   | -    |                       |  |                    |                 |                              |                              |                               |
|   |      |                       |  |                    |                 |                              |                              |                               |
|   | -    |                       |  |                    |                 |                              |                              |                               |
|   | _    |                       |  |                    |                 |                              |                              |                               |
|   | -    |                       |  |                    |                 |                              |                              |                               |
|   | -    |                       |  |                    |                 |                              |                              |                               |
|   | -    |                       |  |                    |                 |                              |                              |                               |
|   | -    |                       |  |                    |                 |                              |                              |                               |
|   | -    |                       |  |                    |                 |                              |                              |                               |
|   | -    |                       |  |                    |                 |                              |                              |                               |
|   | -    |                       |  |                    |                 |                              |                              |                               |

Strategic Planning and Performance Measurement Template

|  |        |                              |   |      |                       |                  |  |                                | Strategic Flamming and Ferrormance Weasurement Template  |
|--|--------|------------------------------|---|------|-----------------------|------------------|--|--------------------------------|--|
| Statewide Enterprise Strategic Objective       | Туре   | Item#  Goal Strategy Measure | Description   |      | 2018-19 Target Actual | Time Applicable  | Data Source and Availability                         | Calculation Method             | Meaningful Use of Measure  |
| Public Infrastructure and Economic Development | G      | 1                            | Provide financial assistance to any government unit or private entity for constructing and improving highway and transportation facilities necessary for public purposes including economic development |      |                       |                  |  |                                |  |
|  | S      | 1.1                          | Evaluate potential applicants to increase eligibility of major projects with public benefit   |      |                       |                  |  |                                |  |
|  | M      | 1.1.1                        | Approve projects to qualified borrowers   | 0    | 100%                  | July 1 - June 30 | Evaluation Committee and STIB staff                  | Number of qualififed borrowers | Emphasizes the increase in applicants/major projects   |
|  | M      | 1.1.2.                       | Assist borrowers in the application process to ensure completeness  | 0    | 100%                  | July 1 - June 30 | Evaluation Committee and STIB staff                  | Oberservation                  | Because applications are generated at the local level,<br>performance measures can be impacted by the number and<br>quality of applications received annually. |
|  | S      | 1.2                          | Improve application process   |      |                       |                  | S. L. L. C. C. L. LOTTO L. W.                        | ol ii                          |  |
|  | M      | 1.2.1                        | Increase potential applicants   | 25%  |                       | July 1 - June 30 | Evaluation Committee and STIB staff                  | Observation                    | Emphasizes the increase in potential applicants  |
|  | М      | 1.2.2                        | Reduce turn around time due to incomplete applications  | 0    | 100%                  | July 1 - June 30 | Evaluation Committee and STIB staff                  | Observation                    | Shows the impending increase in potential applicants   |
| Public Infrastructure and Economic Development | G<br>S | 2                            | Maximize funding for major projects  Review financial capacity  |      |                       |                  |  |                                |  |
|  | M      | 2.1<br>2.1.1                 | Review financial capacity  Ensure available financial capacity is utilized efficiently  | 80%  | 100%                  | July 1 - June 30 | Annual Financial Advisor Business Plan               | Cost/Benefit Analyses          | Because applications are generated at the local level,<br>performance measures can be impacted by the number and<br>quality of applications received annually. |
|  | М      | 2.1.2.                       | Issue revenue or general obligation bonds as compulsory to fund approved projects   | 1    | 100%                  | July 1 - June 30 | Annual SCTIB Audited Financial Reports               | Cost/Benefit Analyses          | Because applications are generated at the local level,<br>performance measures can be impacted by the number and<br>quality of applications received annually. |
|  | M      | 2.1.3.                       | Issue refunding bonds when significant saving will be generated   | 0    | 100%                  | July 1 - June 30 | Annual Financial Advisor Business Plan               | Percentage of Savings          | Because applications are generated at the local level,<br>performance measures can be impacted by the number and<br>quality of applications received annually. |
|  | s      | 2.2                          | Identify alternative funding in accordance with federal and state legislation   |      |                       |                  |  |                                |  |
|  | М      | 2.1.2                        | Ascertain opportunities for federal discretionary grants as additional funding through the Better Utilizing Investments to Leverage Development (BUILD)   | 0    | 50%                   | July 1 - June 30 | Annual Financial Advisor Business Plan               | Observation                    | Emphasizes the opportunites to increase funding capacity   |
|  | М      | 2.2.2.                       | Ascertain opportunities for state grants  | 0    | 50%                   | July 1 - June 30 | Annual Financial Advisor Business Plan               | Observation                    | Emphasizes the opportunites to increase funding capacity   |
| Government and Citizens                        | G      | 3                            | Maintain "A" bond rating through accountability and transparency  |      |                       |                  |  |                                |  |
|  | S      | 3.1                          | Ensure fiscal sufficiency to make required debt service payments  |      |                       |                  |  |                                |  |
|  | М      | 3.1.1                        | Monitor annual revenues from sources pledged to repayment of bonds  | 100% | 100%                  | July 1 - June 30 | Monthly SCEIS Reports - Comptroller General          | Percentage of Expected Revenue | Because of the revenue sources, performance measures car<br>be impacted by economic factors as well as legislatively<br>imposed.                               |
|  | М      | 3.1.2                        | Monitor loan payments for adherence to loan agreement documents   | 100% | 100%                  | July 1 - June 30 | Monthly SCEIS Reports - Comptroller General          | Percentage of Expected Payment | Because of the revenue sources, performance measures car<br>be impacted by economic factors as well as legislatively<br>imposed.                               |
|  | М      | 3.1.3                        | Monitor legislation for possible impacts to bonding ability/rating  | 100% | 100%                  | July 1 - June 30 | SC General Assembly, SC Fiscal Accountability Office | Observation                    | Because of the revenue sources, performance measures ca<br>be impacted by economic factors as well as legislatively<br>imposed.                                |
|  | S      | 3.2                          | Illustrate the Bank's essential role in financing transportation infrastructure for the State   |      |                       |                  |  |                                |  |
|  | M      | 3.2.1                        | Create a dashboard reflecting the projects that are on-going or completed   | 0    | 80%                   | July 1 - June 30 | Annual Financial Advisor Business Plan               | Observation                    | Emphasize accountability and transparency  |
|  | М      | 3.2.2                        | Monitor and update the website for new ways to inform potential applicants about the Bank's services  | 0    | 75%                   | July 1 - June 30 | Annual Financial Advisor Business Plan               | Observation                    | Emphasize accountability and transparency  |
|  |        |                              |   |      |                       |                  |  |                                |  |

| Fiscal Year 2018-2019        |
|------------------------------|
| <b>Accountability Report</b> |

| Agency Name: | DEPARTMENT OF TRANSPORTATION INFRASTRUCTURE BANK |          |     |  |  |  |
|--------------|--|----------|-----|--|--|--|
|              |  |          |     |  |  |  |
| Agency Code: | U150   | Section: | 085 |  |  |  |
|              | ·  | -        | · · |  |  |  |

#### **Program Template**

| Program/Title                      | Durana /Tiala                                |         | FY 2018-19 Expenditures (Actual) |            |         |    | FY 2019-20 Expenditures (Projected) |         |          | Associated Measure(s) |         |                |                             |
|------------------------------------|--|---------|----------------------------------|------------|---------|----|-------------------------------------|---------|----------|-----------------------|---------|----------------|-----------------------------|
| Flogram, file                      | Purpose                                      | General |                                  | Other      | Federal |    | TOTAL                               | General |          | Other                 | Federal | TOTAL          | Associated Measure(s)       |
| I.A. Administration                | Leadership fpr the agency, includes          |         | \$                               | 700,571    |         | \$ | 700,571                             |         | \$       | 707,600               |         | \$ 707,600     | 1.1.1, 1.1.2, 1.1.3, 2.1.1, |
|                                    | administration, finance, and legal services. |         |                                  |            |         |    |                                     |         |          |                       |         |                | 2.1.2, 2.1.3                |
| I.B. Transportation Infrastructure | Provide funding for major transportation     |         | \$                               | 81,908,484 |         | \$ | 81,908,484                          |         | \$ :     | 130,090,000           |         | \$ 130,090,000 | 1.1.1, 1.1.2, 1.1.3, 2.1.1, |
|                                    | projects with public benefit.                |         |                                  |            |         |    |                                     |         |          |                       |         |                | 2.1.2, 2.1.4                |
| II. Employee Benefits              | Total of fringe benefits for employees.      |         | ć                                | 70.095     |         | ċ  | 70,985                              |         | ċ        | 178,000               |         | \$ 178,000     | 1.1.1, 1.1.2, 1.1.3, 2.1.1, |
| ii. Employee Belletits             | rotal of fringe benefits for employees.      |         | Ş                                | 70,985     | Ş       | Ģ  | 70,365                              |         | ş 1/8,00 | 178,000               | 10      | \$ 178,000     | 2.1.2, 2.1.5                |

Agency Name: DEPARTMENT OF TRANSPORTATION INFRASTRUCTURE

Agency Code: U15 Section: 085

**Legal Standards Template** Does this law Does the law specify a specify who your product or service your If other service or product, please specify Law Number Type of Law Item # Jurisdiction Statutory Requirement and/or Authority Granted <u>If yes,</u> what type of service or <u>product?</u> agency must or may what service or product. agency must or may serve? (Y/N) provide? 56-3-910 State Statute Requires the Department of Motor Vehicles to place all of the fees and penalties No - But relates to sources of collected by the Department under the authority of Title 56, Chapter3 of the SC Code in funding for one or more the state highway fund of the Bank except for the fees that are required by law to be agency deliverables credited to another account: the Department of Motor Vehicles has to report annually to the Bank pursuant to the statute. 8-13-770 State Statute Exempts the Bank from the general rule that Members of the General Assembly may No - Does not relate directly not serve on state boards or commissions. to any agency deliverables 12-28-2915 Statute Requires the Department of Transportation contribute annually fifty percent of the No - But relates to sources of State taxes collected pursuant to Title 12, Chapter 23, Article 1 of the SC Code in excess of funding for one or more twenty million dollars to the State Highway Account of the Bank. agency deliverables 48-52-810 State Statute Exempts projects funded by the Bank from the definition of "major facility project" for No - Does not relate directly purposes of Title 46, Chapter 52, Article 8. to any agency deliverables Proviso 88.1 State Statute The State Ports Authority shall, from other general fund or operating fund surplus No - But relates to sources of available and any funds appropriated to the authority in prior fiscal years and left funding for one or more unexpended as of July 1, 2016, pay to the State Transportation Infrastructure Bank one agency deliverables million dollars before June 30, 2017, to continue the Charleston Cooper River Bridge Project. Payments extend until 2027. Proviso 108.1 State Statute South Carolina Lottery Commissioners and South Carolina Transportation Infrastructure No No - Does not relate directly Bank Board members and their eligible dependents are eligible to participate in the to any agency deliverables State Health and Dental Insurance Plan, upon paying the full premium costs as determined by the Public Employee Benefit Authority. If a county is participating in the State Health and Dental Insurance Plan, magistrates and their eligible dependents are eligible to participate in the State Health and Dental Insurance Plan, upon the magistrate paying the full premium costs as determined by the Public Employee Benefit Authority. Proviso 117.20 State Statute Members of the state boards, commissions, or committees whose duties are not full-No - Does not relate directly time and who are paid on a per diem basis, shall be allowed reimbursement for actual to any agency deliverables expenses incurred at the rates provided in paragraph A and I of this section while away from their places of residence on official business of the State. One person accompanying a handicapped member of a state board, commission, or committee on official business of the State shall be allowed the same reimbursement for actual expenses incurred at the rates provided in paragraph A through I of this section. 11-43-110 Statute The "South Carolina Transportation Infrastructure Bank Act". This Chapter creates the No - Does not relate directly State SCTIB; board of directors; corporate purpose; accounts. to any agency deliverables

| Agency Code and Section               | U15               | 85  |                                    |  |
|---------------------------------------|-------------------|---|------------------------------------|--|
|                                       | •                 | •   |                                    | Customer Template                                  |
| Service/Product Provided to Customers | Customer Segments | <u>Specify only for the following Segments:</u> (1) <u>Industry:</u> Name; (2) <u>Professional Organization:</u> Name; (3) <u>Public:</u> Demographics. |                                    | Description  |
| Infrastructure projects.              | General Public    | State of South Carolina Citizens  | I.B. Transportation Infrastructure | Provide funding for major transportation projects. |

I.B. Transportation Infrastructure

I.B. Transportation Infrastructure

Provide funding for major transportation projects.

Provide funding for major transportation projects.

Fiscal Year 2018-2019
Accountability Report

Agency Name:

Local Govts.

Executive Branch/State Agencies

Infrastructure projects.

Infrastructure projects.

DEPARTMENT OF TRANSPORTATION INFRASTRUCTURE BANK

| Agency Name:                      |                               | DEPARTMENT OF TRANSPORTATION INFRASTRUCTURE BANK   | Fiscal Year 2018-2019 |
|-----------------------------------|-------------------------------|--|-----------------------|
|                                   |                               |  | Accountability Report |
| Agency Code and Secti             | on: U15                       | 085  |                       |
|                                   |                               |  | Partner Template      |
| Name of Partner Entity            | Type of Partner Entity        | Description of Partnership   | Associated Goal(s)    |
| S.C. State Treasurer's Office     | State Government              | Essential partnership to process payments and issue bonds to finance projects.   |                       |
| S.C. Department of Motor Vehicles | State Government              | Essential partnership to accurately process and transfer revenues to the SCTIB.  |                       |
| S.C. Comptroller General's Office | State Government              | Essential partnership to process payments and accurately maintain financial records.   |                       |
| S.C. General Assembly             | State Government              | Essential partnership to protect citizens of S.C. by adequately funding the SCTIB and safeguarding the bondholders investment. |                       |
| Joint Bond Review Committee       | State Government              | Legislated partnership to provide oversight of project and bond issues for the citizens of S.C.                                |                       |
|                                   |                               |  |                       |
| Local Governments                 | Local Government              | Essential partnership to provide funding to applicants where needed.   |                       |
| S.C. Department of Transportation | State Government              | Essential partnership to ensure compliance with state and federal standards for infrastructure projects.                       |                       |
| Bond Counsel                      | Private Business Organization | Essential partnership to issue bonds.  |                       |

Essential partnership to ensure best use of all available sources for financing of major projects.

Essential partnership to ensure compliance with all laws.

Essential for accountability.

Private Business Organization

Private Business Organization

Individual

Legal Counsel

Citizens

Financial Management Firm

Fiscal Year 2018-2019
Accountability Report

Report and External Review Template

| Agency Name: | DEPARTMENT OF TRANSPORTATION INFRASTRUCTURE BANK |          |     |  |  |  |  |
|--------------|--|----------|-----|--|--|--|--|
| ·            |  | ·        |     |  |  |  |  |
| Agency Code: | U150   | Section: | 085 |  |  |  |  |

| Item | Is this a Report, Review, or both? | Report or Review Name | Name of Entity Requesting the Report or Conducting Review | Type of Entity | Reporting<br>Frequency | Current Fiscal Year: Submission Date or Review Timeline (MM/DD/YYYY) | Summary of Information Requested in the Report or Reviewed  | Method to Access the Report or Information from the Review    |
|------|------------------------------------|-----------------------|---|----------------|------------------------|--|---|---|
| 1    | External Review and Report         | Accountabilty Report  | General Assembly<br>(Department of Administration)        | State          | Annually               | September 13, 2019   | Financial, organizational, and accountability improvements. | https://www.admin.sc.gov/budget/agency-accountability-reports |
| 2    | External Review and Report         | Annual Audit          | General Assembly  | State          | Annually               | September 13, 2019   | Audit of agency performed by certified public accountant.   | https://osa.sc.gov/wp-content/uploads/2018/10/U1518.pdf       |
| 3    | External Review and Report         | Annual Report         | General Assembly<br>(State Budget Office)                 | State          | Annually               | September 20, 2019   | Priortize and make requests for operating needs             | admin.sc.gov  |
| 4    | External Review and Report         | Annual Report         | SCDEW   | State          | Annually               | August 1, 2019   |   |   |
| 5    | External Review and Report         | Annual Report         | Federal Highways and<br>Administration                    | Federal        | Annually               | September 30, 2019   |   |   |
|      |                                    |                       |   |                |                        |  |   |   |

Agency Code: Agency Name: Section: Request Item: **Priority Number:** 

### U150 Infrastructure Bank Board Adjustment to estimated expenditures

FUNDING BALANCING FTES BALANCING Federal Earmarked Restricted Federal Earmarked Restricted Total State Total State 0 (24,929,600) (24,929,600) 0 0 0 0.00 0.00 0.00 0.00 0.00

|   | REQUEST DETAIL                    |                    |       | FUNDING |           |              |              | FTES  |         |           |  |       |
|---|-----------------------------------|--------------------|-------|---------|-----------|--------------|--------------|-------|---------|-----------|--|-------|
| Funded Program                                  | Commitment Item                   | New Position Title | State | Federal | Earmarked | Restricted   | Total        | State | Federal | Earmarked | Restricted                                       | Total |
| 0100.010000.000 - Administration                | 501058 - Classified Positions     |                    |       |         |           | 5,000        | 5,000        |       |         |           |  | 0.00  |
| 0100.010000.000 - Administration                | 512001 - Other Operating Expenses |                    |       |         |           | 153,400      | 153,400      |       |         |           |  | 0.00  |
| 0109.050000X000 - Transportation Infrastructure | 561000 - Miscellaneous Operations |                    |       |         |           | (25,090,000) | (25,090,000) |       |         |           |  | 0.00  |
| 9500.050000.000 - State Employer Contributions  | 513000 - Employer Contributions   |                    |       |         |           | 2,000        | 2,000        |       |         |           |  | 0.00  |
|   |                                   |                    |       |         |           |              | 0            |       |         |           |  | 0.00  |
|   |                                   |                    |       |         |           |              | 0            |       |         |           |  | 0.00  |
|   |                                   |                    |       |         |           |              | 0            |       |         |           |  | 0.00  |
|   |                                   |                    |       |         |           |              | 0            |       |         |           |  | 0.00  |
|   |                                   |                    |       |         |           |              | 0            |       |         |           |  | 0.00  |
|   |                                   |                    |       |         |           |              | 0            |       |         |           |  | 0.00  |
|   |                                   |                    |       |         |           |              | 0            |       |         |           |  | 0.00  |
|   |                                   |                    |       |         |           |              | 0            |       |         |           |  | 0.00  |
|   |                                   |                    |       |         |           |              | 0            |       |         |           |  | 0.00  |
|   |                                   |                    |       |         |           |              | 0            |       |         |           |  | 0.00  |
|   |                                   |                    |       |         |           |              | 0            |       |         |           |  | 0.00  |
|   |                                   |                    |       |         |           |              | 0            |       |         |           |  | 0.00  |
|   |                                   |                    | -     |         |           |              | 0            |       |         |           |  | 0.00  |
|   |                                   |                    |       |         |           |              | 0            |       |         |           |  | 0.00  |
|   |                                   |                    |       |         |           |              | 0            |       |         |           |  |       |
|   |                                   |                    |       |         |           |              | 0            |       |         |           |  | 0.00  |
|   |                                   |                    | +     |         |           |              | 0            |       |         |           |  | 0.00  |
|   |                                   |                    |       |         |           |              | 0            |       |         |           |  | 0.00  |
|   |                                   |                    |       |         |           |              | 0            |       |         |           |  | 0.00  |
|   |                                   |                    | 1     |         |           |              | 0            |       |         |           | 1  | 0.00  |
|   |                                   |                    |       |         |           |              | 0            |       |         |           |  | 0.00  |
|   |                                   |                    |       |         |           |              | 0            |       |         |           |  | 0.00  |
|   |                                   |                    | 1     |         |           |              | 0            |       |         |           |  | 0.00  |
|   |                                   |                    | 1     |         |           |              | 0            |       |         |           | <del>                                     </del> | 0.00  |
|   |                                   |                    | 1     |         |           |              | 0            |       |         |           | <del>                                     </del> | 0.00  |
|   |                                   |                    |       |         |           |              | Ü            |       |         |           |  | 0.00  |
|   | TOTAL BUDGET REQUEST DETAIL       |                    | 0     | 0       | 0         | (24,929,600) | (24,929,600) | 0.00  | 0.00    | 0.00      | 0.00   | 0.00  |

U150

SECTION:

85



## Fiscal Year 2020-21 Agency Budget Plan

# FORM A - BUDGET PLAN SUMMARY

| OPERATING     | For FY 2020-21, my agency is (mark "X"):                                  |  |  |  |  |  |
|---------------|---|--|--|--|--|--|
|               | Requesting General Fund Appropriations.                                   |  |  |  |  |  |
| REQUESTS      | Requesting Federal/Other Authorization.                                   |  |  |  |  |  |
| (FORM B1)     | X Not requesting any changes.   |  |  |  |  |  |
|               |   |  |  |  |  |  |
| Non-Recurring | For FY 2020-21, my agency is (mark "X"):                                  |  |  |  |  |  |
|               | Requesting Non-Recurring Appropriations.                                  |  |  |  |  |  |
| REQUESTS      | Requesting Non-Recurring Federal/Other Authorization.                     |  |  |  |  |  |
| (FORM B2)     | X Not requesting any changes.   |  |  |  |  |  |
|               |   |  |  |  |  |  |
| CAPITAL       | For FY 2020-21, my agency is (mark "X"):                                  |  |  |  |  |  |
| REQUESTS      | Requesting funding for Capital Projects.                                  |  |  |  |  |  |
| (FORM C)      | X Not requesting any changes.   |  |  |  |  |  |
|               | For FY 2020-21, my agency is (mark "X"):                                  |  |  |  |  |  |
| Provide       | Requesting a new proviso and/or substantive changes to existing provisos. |  |  |  |  |  |
| Provisos      |   |  |  |  |  |  |
| (FORM D)      | Only requesting technical proviso changes (such as date references).      |  |  |  |  |  |
|               | X Not requesting any proviso changes.                                     |  |  |  |  |  |

Please identify your agency's preferred contacts for this year's budget process.

|                    | Name         | <b>Phone</b>  | <u>Email</u>       |
|--------------------|--------------|---------------|--------------------|
| PRIMARY CONTACT:   | Tami B. Reed | (803)737-2875 | reedtb@scdot.org   |
| SECONDARY CONTACT: | Jerri Butler | (803)737-1225 | butlerjl@scdot.org |

I have reviewed and approved the enclosed FY 2020-21 Agency Budget Plan, which is complete and accurate to the extent of my knowledge.

SIGN/DATE: Tami B. Reed, Chief Financial Officer

John B. White, Jr., Chairman

Soard or Commission Chair

This form must be signed by the agency head - not a delegate.

| AGENCY NAME:        | South Carolina Trans | portation | Infrastructure Bank |
|---------------------|----------------------|-----------|---------------------|
| <b>AGENCY CODE:</b> | U150                 | SECTION:  | 85                  |

### FORM B1 – RECURRING OPERATING REQUEST

#### AGENCY PRIORITY 1

Provide the Agency Priority Ranking from the Executive Summary.

TITLE

Adjustment to estimated expenditures.

Provide a brief, descriptive title for this request.

AMOUNT

General:

Federal:

Other: -\$24,929,600 Total: -\$24,929,600

What is the net change in requested appropriations for FY 2020-21? This amount should correspond to the total for all funding sources on the Executive Summary.

#### **New Positions**

N/A

X

Please provide the total number of new positions needed for this request.

# **FACTORS** ASSOCIATED WITH THE REQUEST

Mark "X" for all that apply:

Change in cost of providing current services to existing program audience

Change in case load/enrollment under existing program guidelines Non-mandated change in eligibility/enrollment for existing program

Non-mandated program change in service levels or areas Proposed establishment of a new program or initiative

Loss of federal or other external financial support for existing program

Exhaustion of fund balances previously used to support program

IT Technology/Security related

Consulted DTO during development

Related to a Non-Recurring request – If so, Priority #

### **STATEWIDE ENTERPRISE** STRATEGIC **OBJECTIVES**

#### Mark "X" for primary applicable Statewide Enterprise Strategic Objective:

Education, Training, and Human Development

Healthy and Safe Families

Maintaining Safety, Integrity, and Security

Public Infrastructure and Economic Development

Government and Citizens

| A                          |  |
|----------------------------|--|
| AGENCY NAME:               | South Carolina Transportation Infrastructure Bank  |
| AGENCY CODE:               | U150 SECTION: 85   |
| ACCOUNTABILITY<br>OF FUNDS | 2.1 Review financial capacity – Adjust estimates annually in order to accomplish the Agency's goal to maximize funding for major projects. Evaluated using Financial Reports and the Financial Advisors Business Plan.   |
|                            | What specific strategy, as outlined in the FY 2019-20 Strategic Planning and Performance Measurement template of agency's accountability report, does this funding request support? How would this request advance that strategy? How would the use of these funds be evaluated?   |
| RECIPIENTS OF FUNDS        | N/A  |
|                            | What individuals or entities would receive these funds (contractors, vendors, grantees, individual beneficiaries, etc.)? How would these funds be allocated – using an existing formula, through a competitive process, based upon predetermined eligibility criteria?   |
| JUSTIFICATION OF REQUEST   | Act 40 of 2017 repealed Act 98 of 2013 which transferred \$50 million in revenue from SCDOT to SCTIB. The last transfer was FY2018. The SCDOT decided to take over the remaining payments on all projects established under Act 98. The remaining funds held by the Bank will be expended.  New applications approved during FY20 will likely not incur any major expenses during FY21, as major construction projects take several years to complete. Once new applications are approved they are added to the financial plan of the Bank based on the project payout schedules provided. Budget authority is requested each year based on the forecasted financial needs of the Bank. In those years where revenue bonds are needed the budget authority requested will be adjusted accordingly. |

Please thoroughly explain the request to include the justification for funds, potential offsets, matching funds, and method of calculation. Please include any explanation of impact if funds are not received. If new positions have been requested, explain why existing vacancies are not sufficient.

| <b>AGENCY NAME:</b> | South Carolina Transportation Infrastructure Bank |          |    |  |  |
|---------------------|---|----------|----|--|--|
| <b>AGENCY CODE:</b> | U150  | SECTION: | 85 |  |  |

# FORM B2 – NON-RECURRING OPERATING REQUEST

| AGENCY PRIORITY | N/A   |  |  |  |  |
|-----------------|---|--|--|--|--|
|                 | Provide the Agency Priority Ranking from the Executive Summary.                       |  |  |  |  |
|                 |   |  |  |  |  |
| TITLE           |   |  |  |  |  |
| 11122           |   |  |  |  |  |
|                 | Provide a brief, descriptive title for this request.                                  |  |  |  |  |
| Ancorpy         |   |  |  |  |  |
| AMOUNT          | What is the net change in requested appropriations for FY 2020-21? This amount should |  |  |  |  |
|                 | correspond to the total for all funding sources on the Executive Summary.             |  |  |  |  |
|                 | correspond to the total for all funding sources on the Executive Summary.             |  |  |  |  |
|                 | Mark "X" for all that apply:  |  |  |  |  |
|                 | Change in cost of providing current services to existing program audience             |  |  |  |  |
|                 | Change in case load/enrollment under existing program guidelines                      |  |  |  |  |
|                 | Non-mandated change in eligibility/enrollment for existing program                    |  |  |  |  |
|                 | Non-mandated program change in service levels or areas                                |  |  |  |  |
| FACTORS         | Proposed establishment of a new program or initiative                                 |  |  |  |  |
| ASSOCIATED WITH | Loss of federal or other external financial support for existing program              |  |  |  |  |
| THE REQUEST     | Exhaustion of fund balances previously used to support program                        |  |  |  |  |
|                 | IT Technology/Security related  |  |  |  |  |
|                 | Consulted DTO during development  |  |  |  |  |
|                 | Request for Non-Recurring Appropriations  |  |  |  |  |
|                 | Request for Federal/Other Authorization to spend existing funding                     |  |  |  |  |
|                 | Related to a Recurring request – If so, Priority #                                    |  |  |  |  |
|                 |   |  |  |  |  |
|                 | Mark "X" for primary applicable Statewide Enterprise Strategic Objective:             |  |  |  |  |
| STATEWIDE       | Education, Training, and Human Development  |  |  |  |  |
| ENTERPRISE      | Healthy and Safe Families   |  |  |  |  |
| STRATEGIC       | Maintaining Safety, Integrity, and Security   |  |  |  |  |
| OBJECTIVES      | Public Infrastructure and Economic Development  |  |  |  |  |
| 0202011+28      | Government and Citizens   |  |  |  |  |
|                 |   |  |  |  |  |
|                 |   |  |  |  |  |
|                 |   |  |  |  |  |
|                 |   |  |  |  |  |
|                 |   |  |  |  |  |
| ACCOUNTABILITY  |   |  |  |  |  |
| OF FUNDS        |   |  |  |  |  |
|                 |   |  |  |  |  |
|                 |   |  |  |  |  |
|                 |   |  |  |  |  |

What specific strategy, as outlined in the FY 2019-20 Strategic Planning and Performance Measurement template of agency's accountability report, does this funding request support? How would this request advance that strategy? How would the use of these funds be evaluated?

| AGENCY NAME:              | South Caroli                    | no Transportation Infr                   | actmueture Dank  |
|---------------------------|---------------------------------|--|--|
| AGENCY NAME: AGENCY CODE: | U150                            | na Transportation Infragrantian Section: | 85   |
| AGENCI CODE.              | 0130                            | SECTION.                                 | 65   |
|                           | _                               |  |  |
| RECIPIENTS OF<br>FUNDS    |                                 |  |  |
|                           | individual beneficiaries, etc.) | ? How would these funds                  | (contractors, vendors, grantees,<br>be allocated – using an existing<br>determined eligibility criteria? |
| JUSTIFICATION OF REQUEST  |                                 |  |  |

Please thoroughly explain the request to include the justification for funds, potential offsets, matching funds, and method of calculation. Please include any explanation of impact if funds are not received. Does this non-recurring appropriation request create an annualization or need for recurring funds?

| AGENCY NAME:        | South Carolina Tran | sportation | Infrastructure Bank |
|---------------------|---------------------|------------|---------------------|
| <b>AGENCY CODE:</b> | U150                | SECTION:   | 85                  |

# FORM C – CAPITAL REQUEST

| AGENCY PRIORITY                             | N/A – The SCTIB did not submit a CPIP to the EBO.   |
|---|---|
|   | Provide the Agency Priority Ranking from the Executive Summary.   |
| TITLE                                       |   |
|   | Provide a brief, descriptive title for this request.  |
| AMOUNT                                      |   |
|   | How much is requested for this project in FY 2020-21? This amount should correspond to the total for all funding sources on the Executive Summary.  |
| CPIP PRIORITY                               |   |
|   | Identify the project's CPIP plan year and priority number, along with the first year in which the project was included in the agency's CPIP. If not included in the agency's CPIP, please provide an explanation. If the project involves a request for appropriated state funding, briefly describe the agency's contingency plan in the event that state funding is not made available in the amount requested. |
| OTHER<br>APPROVALS                          |   |
|   | What approvals have already been obtained? Are there additional approvals that must be secured in order for the project to succeed? (Institutional board, JBRC, SFAA, etc.)   |
| LONG-TERM<br>PLANNING AND<br>SUSTAINABILITY |   |

What other funds have already been invested in this project (source/type, amount, timeframe)? Will other capital and/or operating funds for this project be requested in the future? If so, how much, and in which fiscal years? Has a source for those funds been identified/secured? What is the agency's expectation with regard to additional annual costs or savings associated with this capital improvement? What source of funds will be impacted by those costs or savings? What is the expected useful life of the capital improvement?

| AGENCY NAME:        | South Carolina Transportation Infrastructure Bank U150 SECTION: 85 |          |    |  |  |  |  |
|---------------------|--|----------|----|--|--|--|--|
| <b>AGENCY CODE:</b> | U150   | SECTION: | 85 |  |  |  |  |
|                     |  |          |    |  |  |  |  |
|                     |  |          |    |  |  |  |  |
|                     |  |          |    |  |  |  |  |
|                     |  |          |    |  |  |  |  |
|                     |  |          |    |  |  |  |  |
|                     |  |          |    |  |  |  |  |
|                     |  |          |    |  |  |  |  |
|                     |  |          |    |  |  |  |  |
|                     |  |          |    |  |  |  |  |
|                     |  |          |    |  |  |  |  |
|                     |  |          |    |  |  |  |  |
|                     |  |          |    |  |  |  |  |
|                     |  |          |    |  |  |  |  |
|                     |  |          |    |  |  |  |  |
|                     |  |          |    |  |  |  |  |
|                     |  |          |    |  |  |  |  |
| SUMMARY             |  |          |    |  |  |  |  |
|                     |  |          |    |  |  |  |  |
|                     |  |          |    |  |  |  |  |
|                     |  |          |    |  |  |  |  |
|                     |  |          |    |  |  |  |  |
|                     |  |          |    |  |  |  |  |
|                     |  |          |    |  |  |  |  |
|                     |  |          |    |  |  |  |  |
|                     |  |          |    |  |  |  |  |
|                     |  |          |    |  |  |  |  |
|                     |  |          |    |  |  |  |  |
|                     |  |          |    |  |  |  |  |
|                     |  |          |    |  |  |  |  |
|                     |  |          |    |  |  |  |  |
|                     |  |          |    |  |  |  |  |

Provide a summary of the project and explain why it is necessary. Please refer to the budget guidelines for appropriate questions and thoroughly answer all related items.

| AGENCY NAME:        | South Carolina Trai | nsportation I | nfrastructure Bank |
|---------------------|---------------------|---------------|--------------------|
| <b>AGENCY CODE:</b> | U150                | SECTION:      | 85                 |

# FORM D – PROVISO REVISION REQUEST

| Number                    | N/A  |
|---------------------------|--|
| 2 (0.722.22)              | Cite the proviso according to the renumbered list for FY 2020-21 (or mark "NEW").                        |
| TITLE                     |  |
|                           | Provide the title from the FY 2019-20 Appropriations Act or suggest a short title for any new request.   |
| BUDGET PROGRAM            |  |
|                           | Identify the associated budget program(s) by name and budget section.                                    |
| RELATED BUDGET<br>REQUEST |  |
|                           | Is this request associated with a budget request you have submitted for FY 2020-21? If so, cite it here. |
| REQUESTED<br>ACTION       |  |
|                           | Choose from: Add, Delete, Amend, or Codify.  |
| OTHER AGENCIES AFFECTED   |  |
|                           | Which other agencies would be affected by the recommended action? How?                                   |
| SUMMARY & EXPLANATION     |  |

Summarize the existing proviso. If requesting a new proviso, describe the current state of affairs without it. Explain the need for your requested action. For deletion requests due to recent codification, please identify SC Code section where language now appears.

| AGENCY NAME:             | South Carolina Transportation Infrastructure Bank  |
|--------------------------|--|
| <b>AGENCY CODE:</b>      | U150 SECTION: 85   |
| FISCAL IMPACT            |  |
|                          | Provide estimates of any fiscal impacts associated with this proviso, whether for state, federal, or other funds. Explain the method of calculation. |
| PROPOSED<br>PROVISO TEXT |  |

Paste FY 2019-20 text above, then bold and underline insertions and strikethrough deletions. For new proviso requests, enter requested text above.

| <b>AGENCY</b> | NAME: |  |
|---------------|-------|--|
| ACENCY        | CODE  |  |

### SOUTH CAROLINA TRANSPORTATION INFRASTRUCTURE BANK U15

SECTION:

85

# FORM E – AGENCY COST SAVINGS AND GENERAL FUND REDUCTION **CONTINGENCY PLAN**

| TITLE                     | Agency Cost Savings and General Fund Reduction Contingency Plan<br>N/A   |
|---------------------------|--|
|                           |  |
| AMOUNT                    |  |
|                           | What is the General Fund 3% reduction amount (minimum based on the FY 2019-20 recurring appropriations)? This amount should correspond to the reduction spreadsheet prepared by EBO. |
| ASSOCIATED FTE REDUCTIONS |  |
|                           | How many FTEs would be reduced in association with this General Fund reduction?  |
| PROGRAM/ACTIVITY IMPACT   |  |

What programs or activities are supported by the General Funds identified?

| AGENCY NAME:                 | SOUTH CAROLINA      | TRANSPORTATION   | INFRASTRUCTURE BANK   |        |
|------------------------------|---------------------|--|---|--------|
| AGENCY CODE:                 | U15                 | SECTION:   | 85  |        |
| SUMMARY                      |                     |  | elivery impact caused by a reducti                                  |        |
|                              | General Fund Approp | riations and provide the<br>hould prioritize reduction | method of calculation for antici<br>n in expenditures that have the | ipatea |
| AGENCY COST<br>SAVINGS PLANS |                     |  |   |        |

What measures does the agency plan to implement to reduce its costs and operating expenses by more than \$50,000? Provide a summary of the measures taken and the estimated amount of savings. How does the agency plan to repurpose the savings?

| <b>AGENCY</b> | NAME: |
|---------------|-------|
| ACENCY        | CODE  |

### SOUTH CAROLINA TRANSPORTATION INFRASTRUCTURE BANK U15

SECTION:

85

# FORM F – REDUCING COST AND BURDEN TO BUSINESSES AND CITIZENS

| TITLE                                       | N/A  |
|---|--|
|   | Provide a brief, descriptive title for this request.   |
| EXPECTED SAVINGS TO BUSINESSES AND CITIZENS |  |
|   | What is the expected savings to South Carolina's businesses and citizens that is generated by this proposal? The savings could be related to time or money.  |
| FACTORS ASSOCIATED WITH THE REQUEST         | Mark "X" for all that apply:  Repeal or revision of regulations.  Reduction of agency fees or fines to businesses or citizens.  Greater efficiency in agency services or reduction in compliance burden.  Other  |
| METHOD OF<br>CALCULATION                    |  |
|   | Describe the method of calculation for determining the expected cost or time savings to businesses or citizens.  |
| REDUCTION OF<br>FEES OR FINES               |  |
|   | Which fees or fines does the agency intend to reduce? What was the fine or fee revenue for the previous fiscal year? What was the associated program expenditure for the previous fiscal year? What is the enabling authority for the issuance of the fee or fine? |
| REDUCTION OF<br>REGULATION                  |  |

Which regulations does the agency intend to amend or delete? What is the enabling authority for the regulation?

| AGENCY NAME:        | SOUTH CAROLINA T | TRANSPORTATION INF | RASTRUCTURE BANK | - |
|---------------------|------------------|--------------------|------------------|---|
| <b>AGENCY CODE:</b> | U15              | SECTION:           | 85               |   |
|                     |                  |                    |                  |   |
|                     |                  |                    |                  |   |
|                     |                  |                    |                  |   |
|                     |                  |                    |                  |   |
|                     |                  |                    |                  |   |
|                     |                  |                    |                  |   |
|                     |                  |                    |                  |   |
|                     |                  |                    |                  |   |
|                     |                  |                    |                  |   |
|                     |                  |                    |                  |   |
|                     |                  |                    |                  |   |
| G                   |                  |                    |                  |   |
| SUMMARY             |                  |                    |                  |   |
|                     |                  |                    |                  |   |
|                     |                  |                    |                  |   |
|                     |                  |                    |                  |   |
|                     |                  |                    |                  |   |
|                     |                  |                    |                  |   |
|                     |                  |                    |                  |   |
|                     |                  |                    |                  |   |
|                     |                  |                    |                  |   |
|                     |                  |                    |                  |   |
|                     |                  |                    |                  |   |

Provide an explanation of the proposal and its positive results on businesses or citizens. How will the request affect agency operations?

#### Fiscal Year 2020-21 Budget Request Executive Summary

Agency Code: Agency Name: Section:

U150

Infrastructure Bank Board

| BUDGET REQUESTS |                | FUNDING                              |  |   |   | FTES         |              |           |            |       |      |      |
|-----------------|----------------|--------------------------------------|--|---|---|--------------|--------------|-----------|------------|-------|------|------|
| Priority        | Request Type   | Request Title                        | State Federal Earmarked Restricted Total |   |   | State        | Federal      | Earmarked | Restricted | Total |      |      |
| 1               | B1 - Recurring | Adjustment to estimated expenditures |  |   |   | (24,929,600) | (24,929,600) |           |            |       |      | 0.00 |
| 2               |                |                                      |  |   |   |              | 0            |           |            |       |      | 0.00 |
| 3               |                |                                      |  |   |   |              | 0            |           |            |       |      | 0.00 |
| 4               |                |                                      |  |   |   |              | 0            |           |            |       |      | 0.00 |
| 5               |                |                                      |  |   |   |              | 0            |           |            |       |      | 0.00 |
| 6               |                |                                      |  |   |   |              | 0            |           |            |       |      | 0.00 |
| 7               |                |                                      |  |   |   |              | 0            |           |            |       |      | 0.00 |
| 8               |                |                                      |  |   |   |              | 0            |           |            |       |      | 0.00 |
| 9               |                |                                      |  |   |   |              | 0            |           |            |       |      | 0.00 |
| 10              |                |                                      |  |   |   |              | 0            |           |            |       |      | 0.00 |
| 11              |                |                                      |  |   |   |              | 0            |           |            |       |      | 0.00 |
| 12              |                |                                      |  |   |   |              | 0            |           |            |       |      | 0.00 |
| 13              |                |                                      |  |   |   |              | 0            |           |            |       |      | 0.00 |
| 14              |                |                                      |  |   |   |              | 0            |           |            |       |      | 0.00 |
| 15              |                |                                      |  |   |   |              | 0            |           |            |       |      | 0.00 |
| 16              |                |                                      |  |   |   |              | 0            |           |            |       |      | 0.00 |
| 17              |                |                                      |  |   |   |              | 0            |           |            |       |      | 0.00 |
| 18              |                |                                      |  |   |   |              | 0            |           |            |       |      | 0.00 |
| 19              |                |                                      |  |   |   |              | 0            |           |            |       |      | 0.00 |
| 20              |                |                                      |  |   |   |              | 0            |           |            |       |      | 0.00 |
| 21              |                |                                      |  |   |   |              | 0            |           |            |       |      | 0.00 |
| 22              |                |                                      |  |   |   |              | 0            |           |            |       |      | 0.00 |
| 23              |                |                                      |  |   |   |              | 0            |           |            |       |      | 0.00 |
| 24              |                |                                      |  |   |   |              | 0            |           |            |       |      | 0.00 |
| 25              |                |                                      |  |   |   |              | 0            |           |            |       |      | 0.00 |
| 26              |                |                                      |  |   |   |              | 0            |           |            |       |      | 0.00 |
| 27              |                |                                      |  |   |   |              | 0            |           |            |       |      | 0.00 |
| 28              |                |                                      |  |   |   |              | 0            |           |            |       |      | 0.00 |
| 29              |                |                                      |  |   |   |              | 0            |           |            |       |      | 0.00 |
| 30              |                |                                      |  |   |   |              | 0            |           |            |       |      | 0.00 |
|                 |                |                                      |  |   |   |              |              |           |            |       |      |      |
|                 |                | TOTAL BUDGET REQUESTS                | 0  | 0 | 0 | (24,929,600) | (24,929,600) | 0.00      | 0.00       | 0.00  | 0.00 | 0.00 |